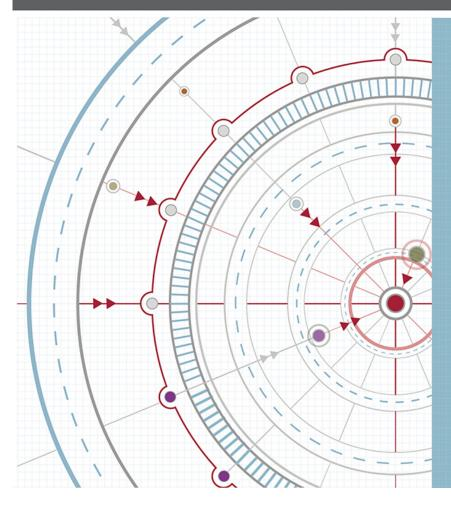
#### IFRS® Foundation



CMAC meeting, 1 November 2018 AP2

# Primary Financial Statements

Contact: Aida Vatrenjak, avatrenjak@ifrs.org, 020 7246 6956

Please note that we recommend the appendix section of these slides be printed in colour.

The views expressed in this presentation are those of the presenter, not necessarily those of the International Accounting Standards Board (the Board) or IFRS Foundation.



#### Purpose of the session

- The purpose of this session is to provide CMAC members with an updated overview of the project as a whole and seek feedback on proposals, focusing on those that have attracted mixed stakeholder feedback.
- We seek feedback on which proposals members expect will:

lead to better economic decision-making by investors?

improve the comparability of financial information between different reporting periods for an individual entity; or between different entities in a particular reporting period?

improve a user's ability to assess the future cash flows of an entity, or ability to assess the entity's stewardship?



#### Before the session

- Please review the slides in advance of the meeting, in particular illustration on slide 16
- Please consider the effect you think the proposals would have on the analysis of financial statements for economic decision-making
- If you have time complete the effects analysis matrix on next slide and send to the team before the meeting
- During the session, we will focus the discussion on why you predict such effect



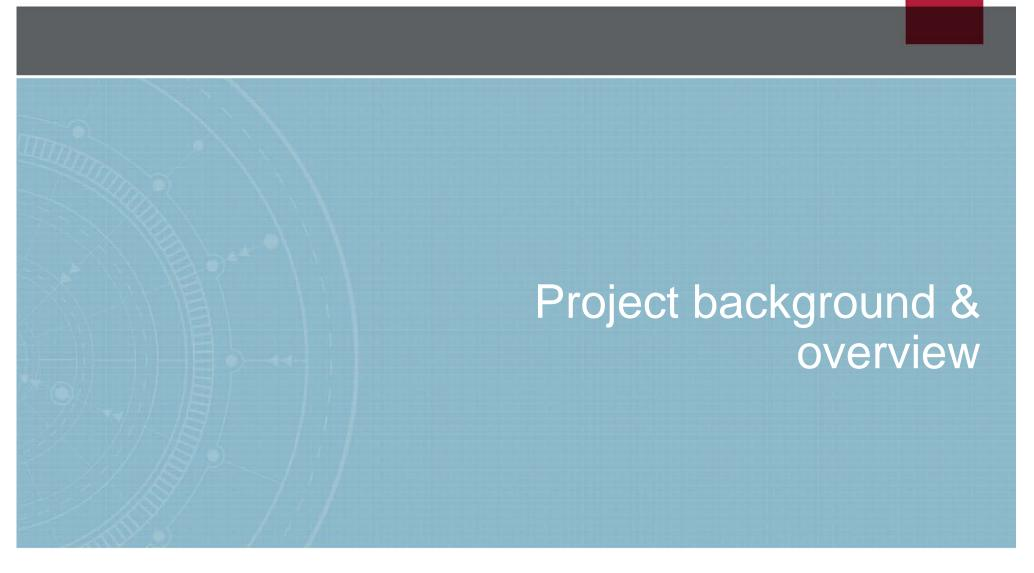
#### **Effects analysis matrix**

Key proposals	users' decision- making	comparabili ty between periods	comparability between entities	ability to assess future cash flows	ability to assess entity's stewardship
Subtotals	Better/No impact/Wors e/Don't know	Better/No impact/Wors e/Don't know	Better/No impact/Worse/D on't know	Better/No impact/Worse/Don't know	Better/No impact/Worse/Don't know
Business profit from consolidated entities					
Profit before investing, financing and income tax					
Profit before financing and income tax					
Management performance measures					
Inclusion of management performance measures in the financial statements					
Reconciliation to closest IFRS-defined subtotal					
Tax and NCI for each adjustment					
Explanation of why measure is useful and how it has been calculated					
Disaggregation					
Disaggregation of expenses in business profit by function or by nature					
Disclosure of unusual and infrequent items					
Disaggregation principles and factors to consider					
Separate presentation of share of profit or loss from JVs and associates					

#### Agenda

Please note that the slides are provided to facilitate a discussion of the questions on slide 34. Not all slides will be presented in detail.

	Slides
Project background & overview	6–12
Tentative Board decisions	13–27
Statement(s) of financial performance	12–20
Statement of cash flows	21–22
Improving disaggregation	23–25
Remaining topics for Board discussion	26–27
Feedback from previous CMAC meetings	28–32
Questions for CMAC	33–34
Appendix—Illustration of scope of subtotals	36–41





#### Central theme of the Board's work

#### **Better Communication in Financial Reporting**

**Financial statements** 

Primary
Financial
Statements

Disclosure Initiative Information outside the financial statements

Management Commentary

Delivery

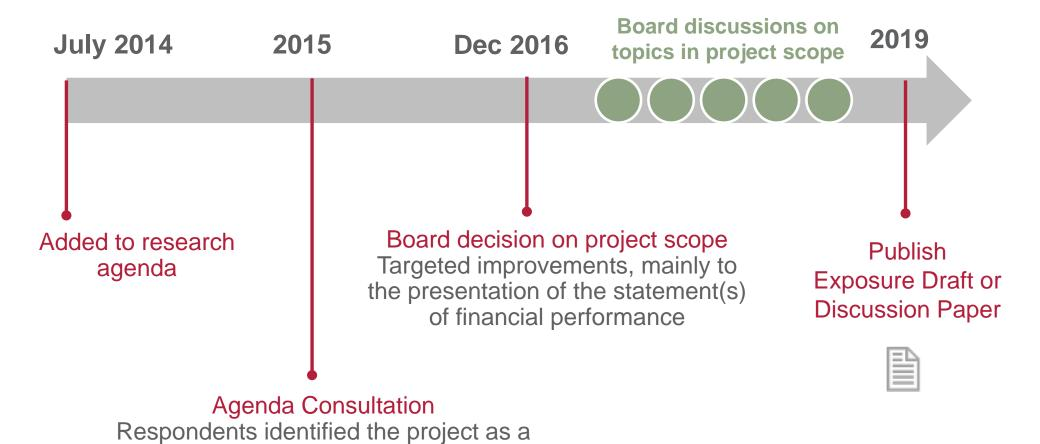
Content

IFRS Taxonomy



#### **Project timeline**

priority and recommended focusing on the statement(s) of financial performance





#### Overall project objective

#### **Primary Financial Statements**

Statement(s) of financial performance

Statement of financial position

Statement of cash flows

Statement of changes in equity





#### **Objective of the Primary Financial Statements project**

Targeted improvements to the primary financial statements with a focus on the statement(s) of financial performance



# Stakeholder feedback and key project proposals



Statements of financial performance are not sufficiently comparable between different companies

Introduce defined
subtotals in the
statement(s) of financial
performance



Non-GAAP measures can provide useful information, but transparency needs to be improved



I need flexibility to tell my company's story

Proposals on Management Performance Measures



There is insufficient disaggregation in financial statements

Proposals to improve disaggregation



#### Scope of the project

#### Statement(s) of financial performance

Subtotals & categories facilitating comparisons between entities:

- Finance income/expense
- Income/expenses from investments
- Presentation of associates/JVs

Management performance measures

Better ways to communicate OCI

#### Statement of cash flows

Eliminating classification options (interest/dividends)

Consistent starting point for the indirect method

Cash flows related to associates/JVs

#### Improving disaggregation in financial statements

Principles of disaggregation in financial statements

Disaggregation by nature and by function in the statement(s) of financial performance

Disclosure of unusual and infrequent items

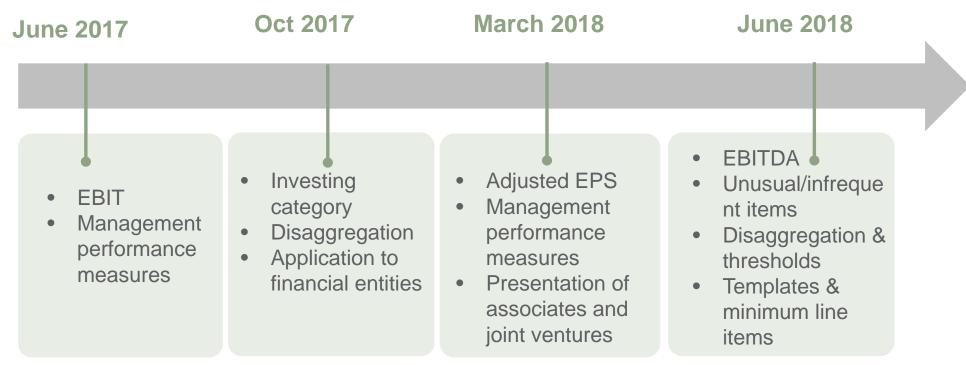
Minimum line items in the primary financial statements

Templates for primary financial statements for a small number of industries

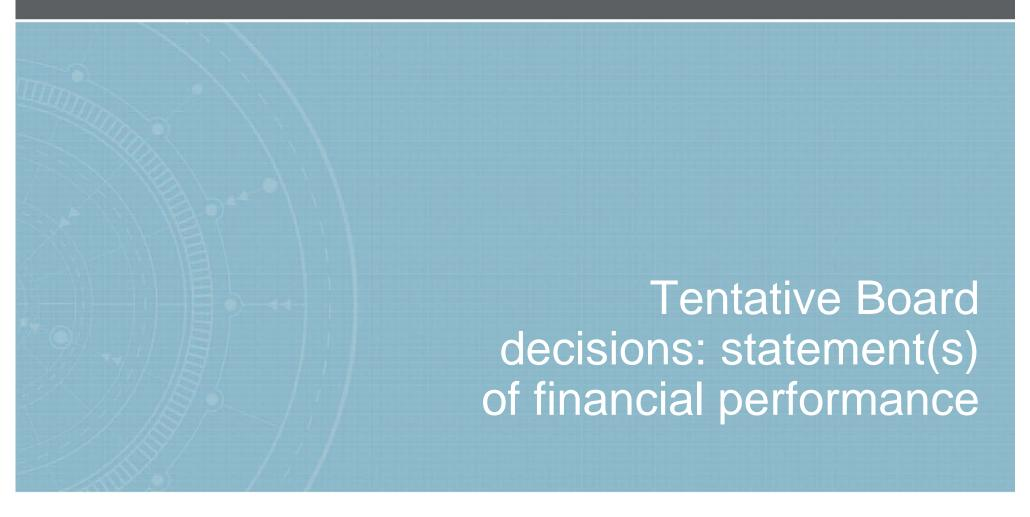


#### **Previous CMAC meetings**

 We discussed the project with CMAC on several occasions (June meetings were joint with the Global Preparers Forum, focussing on selected individual topics:



• Slides 31–33 provide a summary of feedback from these three meetings





# Three defined subtotals in the statement of profit or loss

- Profit from consolidated entities, before investing, financing and income tax (business profit)
  Excludes share of profit from ALL joint ventures and associates
- Profit before investing, financing and income tax
  - Excludes income/expenses from investments, which are defined as 'income/expenses from assets that generate a return individually and largely independently of other resources held by the entity'
  - Excludes share of profit from non-integral joint ventures and associates
- **B** Profit before financing and income tax

Excludes finance income and expenses which include:

- expenses on liabilities arising from financing activities (definition based on existing definition of financing activities for the statement of cash flows)
- unwinding of discount on other liabilities (see illustrative example)

Defined bottom-up



#### Presentation of associates and JVs



My associates and JVs are a part of my main business, so I want to include my share of their results in my key performance measures.

The share of associates' and joint ventures' profit is after financing and after tax so I want to analyse them separately.



#### Tentative Board decisions

Requirement to separately present 'integral' and 'non-integral' associates and joint ventures in statements of financial performance and cash flows.

Use definition of income/expenses from investments to determine classification: generate returns largely independently of other resources.

Definition supplemented with indicators for determining whether a joint venture or associate is 'integral' or 'non-integral'.

#### 16

# Defined subtotals —illustration for general corporates

Revenue	10,000
Cost of goods sold	-4,000
Gross profit	6,000
Selling, general and admin costs (SG&A)	-3,000
Business profit (from consolidated entities)	3,000
Share of profit of integral joint ventures and associates	500
Profit before investing, financing and income tax	3,500
Changes in the fair value of financial assets	250
Dividend income	50
Share of profit of <b>non-integral</b> joint ventures and associates	
Profit before financing and income tax (EBIT)	3,900
Interest income from cash and equivalents calculated using the effective interest rate method	80
Other income from cash and cash equivalents and financing activities	20
Expenses from financing activities	-1000
Other finance income	50
Other finance expenses	-350
Profit before tax	2,700

Income/
expenses from investments

Finance income/ expenses

**Profit before** 

**Profit before** 

# Scope of subtotals (see illustrations in appendix)

	В	Business profit from consolidated entities Includes	investing, financing and tax	financing and tax (EBIT)
General corporates	<b>√</b>	no income or expenses relating to financing or investing activities	$\checkmark$	<b>√</b>
Entities whose main business activity is providing financing to customers (eg traditional banks)	<b>√</b>	all income/expenses from financing activities and cash and cash equivalents	<b>√</b>	×
Entities who invest in the course of their main business activity (eg investment property companies)	<b>√</b>	income/expenses from investments made in the course of their main business activity	×	<b>√</b>
Entities whose main business activities are <u>both</u> investing* and provision of financing to customers	<b>√</b>	<ul> <li>income/expenses from financing activities and cash and cash equivalents</li> <li>income/expenses from investments made in the course of main business activity</li> </ul>	×	×
Entities with more than one main business activity incl. investing and/or provision of financing to customers	<b>✓</b>	<ul> <li>income/expenses from financing activities and cash and cash equivalents related to the provision of financing to customers</li> <li>income/expenses from investments made in the course of their main business activity</li> </ul>	<b>√</b>	<b>√</b>

#### Management performance measures (1)



I need flexibility to tell my company's story

#### Tentative Board decisions

Entities are <u>required</u> to identify a measure of profit that, in management's view, communicates the financial performance of the entity – this could be a subtotal or total specified by IFRS Standards

Entities are <u>allowed</u> to present 'Management performance measures' in the **notes** 

MPMs **complement** subtotals or totals specified by IFRS Standards

requirements for unusual and infrequent items see slide 27

Separate

No specific constraints on the calculation of MPMs

#### Management performance measures (2)



Non-GAAP measures can provide useful information, but transparency needs to be improved

#### Tentative Board decisions

Disclose a **reconciliation** in the **notes** between the MPM and the most directly comparable subtotal or total specified by IFRS Standards

**Describe why** the MPMs provide management's view of performance and **how** they have been **calculated** 

Explain differences between MPMs and segment measures

Disclose the **effect of tax and non-controlling interests** separately for each reconciling item

Label MPMs in a clear and understandable way

# Management performance measures (3) Example of reconciliation

The management performance measure is presented in a separate reconciliation in the notes:

Management performance measure reconciliation (extract from notes)

Management performance measure	4,900	Tax impact	NCI impact
Restructuring expenses for the closure of Factory A	(1,000)	200	50
Litigation settlement related to court case B	(400)	80	
Profit before investing, financing and income tax	3,500		







#### Statement of cash flows

#### 3 Main Changes are Proposed:

Eliminating classification options (interest/dividends):

Cash flows	Classification
Interest incurred on financing activities	Financing cash flows
Interest paid that is capitalised as part of the cost of an asset	Financing cash flows
Dividends paid	Financing cash flows
Dividends received	Investing cash flows
Interest received	Investing cash flows

- Consistent starting point for indirect method for reporting operating cash flows: 'profit before investing, financing and income tax'
- Separate presentation of cash flows from integral and non-integral associates and JVs within investing cash flows





#### Disaggregation



# There is insufficient disaggregation in financial statements

Principles of disaggregation in the financial statements

Proposals to improve disaggregation of expenses by nature / by function

Guidance on unusual/ infrequently occurring items Consider expanding the list of required minimum line items in the primary financial statements

Consider templates for the primary financial statements for a small number of industries

#### Unusual or infrequent items



Information about unusual or infrequent items is useful but transparency needs to be improved.

#### Tentative Board decisions

Requirement for all entities to disclose information about unusual or infrequent items in the notes irrespective of whether an entity discloses an MPM.

Note disclosure required to attribute unusual or infrequent items to line items in the statement(s) of financial performance.

Proposals to develop principles-based guidance for identifying unusual or infrequent items.



# Remaining topics for Board discussion



#### Remaining topics for Board discussion

#### Not discussed yet

Industry-specific illustrative examples/templates

Minimum line items

Guidance on the disclosure and definition of EBITDA

First due process document—
Discussion Paper or
Exposure Draft?

## Further discussion of outstanding issues on:

Application of project proposals to financial entities

Disaggregation of information

Subtotals (incl. review of labelling)

Unusual/infrequent items

# Feedback from previous CMAC meetings



#### Feedback June 2018 CMAC/GPF meeting

EBITDA	<ul><li>Mixed views on:</li><li>the usefulness of EBITDA as a performance measure</li><li>whether the Board should define EBITDA</li></ul>
Unusual or infrequent items	<ul> <li>Support for developing proposals for unusual/infrequent items separately from MPM proposals.</li> <li>Many said developing a practicable definition will be challenging for the Board.</li> <li>Some suggested developing principle-based guidance instead.</li> </ul>
Disaggregation and quantitative thresholds	<ul> <li>Most supported the proposal to require additional information of functional line items by nature, with some suggesting this analysis at entity levels, and others preferred disaggregation by each functional line item.</li> <li>Most supported the tentative decision not to require quantitative thresholds for disaggregation of large 'other' balances but some suggested narrative explanation.</li> </ul>
Templates	Generally not supported but few members suggested developing templates for banks and insurers, and one member suggested defining minimum line items, such as trade and other payables.

#### Feedback March 2018 CMAC meeting

Management performance measures	<ul> <li>most support for including MPMs in financial statements although a few concerned that including them could imply false comparability and as such be misleading.</li> <li>some suggested to define common adjusting items, such as restructuring expenses</li> <li>mixed views on whether MPMs should be presented in the statement(s) of financial performance or the notes.</li> </ul>
Adjusted EPS	<ul> <li>some support for disclosure of adjusted EPS which was considered by the Board on the basis that it is used by a range of investors.</li> <li>a few CMAC members asked for separate disclosure of tax and non-controlling interest for adjusting items</li> </ul>
Presentation of results of associates and joint ventures	<ul> <li>little support for the distinction between integral and non-integral associates and JVs due to judgement required, possible change in judgement over time, and the view that the only relevant factor is whether there is a control or not.</li> <li>a few thought it could be useful but wondered if practicable.</li> </ul>

#### Feedback October 2017 CMAC meeting

Project update	<ul> <li>Discussion focused on new Board decisions since last discussion with CMAC;</li> <li>Investing category – different views on where share of profit or loss from associates and JVs should be presented. One member thought investing category should include items not controlled by the entity.</li> </ul>
Performance reporting for banks	<ul> <li>There are inconsistencies in how key measures of financial performance for banks are calculated today, for example net interest margin</li> <li>Clear link between statement of financial performance and the statement of financial position is important</li> <li>EBIT is not used when analysing financial performance of banks.</li> </ul>

#### Feedback June 2017 CMAC/GPF meeting

Management performance measures	<ul> <li>3 of 4 groups* supported including MPM in financial statements:         <ul> <li>merits include scope of audit, transparency, consistency over time and additional disclosures</li> <li>the Board should limit constraints on MPM so it reflects management's view of performance</li> </ul> </li> <li>Other group opposed proposal because in their view MPMs do not belong in financial statements         <ul> <li>instead supported greater disaggregation, including separate presentation of infrequent items</li> </ul> </li> </ul>
Profit before financing and tax	<ul> <li>General support for the Board requiring and defining a profit before financing and tax subtotal.</li> <li>Some concerns about using cash and cash equivalents as a proxy for cash and temporary investments of excess cash.</li> <li>Some concerns about application to financial entities.</li> </ul>

<sup>\*</sup>These groups included both CMAC and GPF members.





#### **Questions to CMAC members**

- In answering the questions, please consider all project proposals, and in particular the proposals we have received mixed feedback on, including:
  - Disclosures of management performance measure(s);
  - Separately presenting share of profit or loss from integral joint ventures and associates and including;
  - Analysis of all expenses in the business profit subtotal either by nature or by function
- Which of the Board's tentative proposals do you think will:

#### **Question 1**

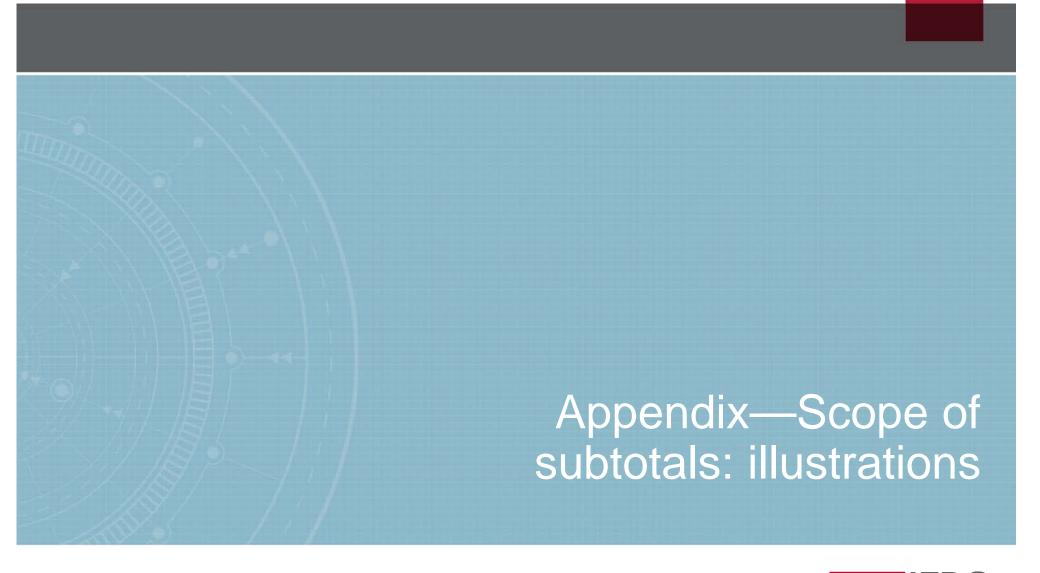
lead to better economic decision-making by investors?

#### **Question 2**

improve the comparability of financial information between different reporting periods for an individual entity; or between different entities in a particular reporting period?

#### **Question 3**

improve a user's ability to assess the future cash flows of an entity, or to assess the entity's stewardship?





# Investment property companyP&L as per staff's proposals

Extract from statement(s) of financial performance	
Gross rental income	X
Property operating expenses	(X)
Net rental income	Χ
Administrative expenses	(X)
Changes in fair value of investment properties	X
Gain/loss on disposal of investment properties	X
Business profit from consolidated entities	Χ
Share of profit of integral associates and joint ventures	Χ
Share of profit of non-integral associates and joint ventures	Χ
Profit before financing and income tax (EBIT)	Χ
Interest income from cash and cash equivalents calculated using effective interest method	X
Other income from cash and cash equivalents and financing activities	Χ
Expenses from financing activities	(X)
Other finance income	Χ
Other finance expenses	(X)
Profit before tax	Χ

Presentation of rental income, changes in fair value and gains/losses on investment properties in business profit (although we expect entities to disclose management performance measures that exclude changes in fair value)

We think separate presentation of results from associates/JVs outside business profit is as useful as for non-financial entities.

Income (or expenses) from investments made outside the course of the entity's main business activities would be presented outside business profit (assumed to be immaterial in this illustration).

#### Insurer Possible P&L as r

#### —possible P&L as per staff's proposals

Extract from statement(s) of financial performance	
Insurance revenue	X
Insurance service expenses	(X)
Insurance service result	Χ
Investment income*	Χ
Impairment of investments	(X)
Insurance finance expenses	(X)
Net financial result	Χ
Business profit from consolidated entities	Х
Share of profit of integral associates and joint ventures	Χ
Share of profit of non-integral associates and joint ventures	Χ
Profit before financing and income tax (EBIT)	Х
Interest income from cash and cash equivalents calculated using effective interest method	X
Other income from cash and cash equivalents and financing activities	Χ
Expenses from financing activities	(X)
Other finance income	Χ
Other finance expenses	(X)
Profit before tax	Χ

<sup>\*</sup>Interest revenue calculated using the effective interest method would have to be presented separately (IAS 1.82(a)(i))

Presentation of investment returns and insurance finance expenses in business profit

We think separate presentation of results from associates/JVs outside business profit is as useful as for non-financial entities.

Income (or expenses) from investments made outside the course of the entity's main business activities would be presented outside business profit (assumed to be immaterial in this illustration).

We assume this entity does not provide financing to customers in the course of its main business activities and therefore it presents an EBIT subtotal.



#### **3** Traditional bank

#### —possible P&L as per staff's proposals

Extract from statement(s) of financial performance	
Interest income*	X
Interest expense	(X)
Net interest income	X
Credit impairment losses	(X)
Employee benefit expenses	(X)
General and administrative expenses	(X)
[other operating expenses]	(X)
Business profit from consolidated entities	Х
Share of profit of integral associates and joint ventures	X
Other finance income	X
Other finance expenses	(X)
Profit before tax	X

<sup>\*</sup>Interest revenue calculated using the effective interest method would have to be presented separately (IAS 1.82(a)(i))

Interest expense is incurred in the course of the entity's main business activities, so should be presented in business profit. This allows the presentation of net interest income as a subtotal.

We think separate presentation of results from associates/JVs outside business profit is as useful as for non-financial entities.

Income (or expenses) from investments made outside the course of the entity's main business activities would be presented outside business profit (assumed to be immaterial in this illustration).



### 4 Entities with more than one main business activity, including both investing and financing

—possible P&L as per the staff's proposals

Extract from statement(s) of financial performance	
Interest income*	Х
Interest expense	(X)
Net interest income	Х
Fee and commission income	Х
Fee and commission expense	(X)
Net fee and commission income	Х
Net trading income	X
Net investment income*	X
Credit impairment losses	(X)
Employee benefit expenses	(X)
General and administrative expenses	(X)
[other operating expenses]	(X)
Business profit from consolidated entities	Х
Share of profit of integral associates and joint ventures	X
Share of profit of non-integral associates and joint ventures	Χ
Other finance income	Х
Other finance expenses	(X)
Profit before tax	Х

 Example: A bank with investing and customer financing activities

Interest income, interest expense, net trading income and net investment income are earned (incurred) in the course of the entity's main business activities, so should be presented in business profit

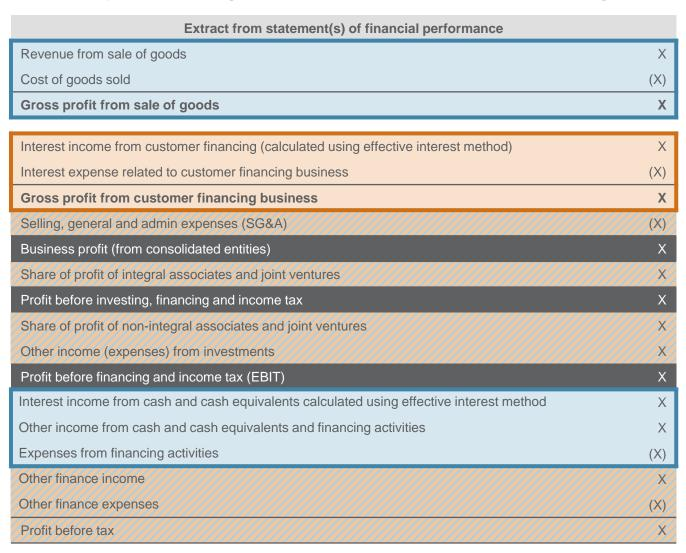


<sup>\*</sup>Interest revenue calculated using the effective interest method would have to be presented separately (IAS 1.82(a)(i))

# **6** Entities with more than one main business activity, including investing or financing

-possible P&L as per the staff's proposals

An entity that sells goods and has a customer financing business:



Sale of goods

**Customer** financing

Sale of goods + customer financing



#### **Contact us**

